### NOW LEASING ≻ NEW SHOPPING CENTER **SKYVIEW STATION** SALMON CREEK | VANCOUVER, WA **WELCOMES** TRADER JOE'S () ..... 101111010101101 St But B THE . ER IIIIIIIIIIIII a i e NETSOTAST NE 18916 St

LOCATION Salmon Creek: NE 10th Ave & NE 139th St

AVAILABLE SPACE New restaurant/retail shop space

Up to +/- 25,000 SF available

#### RENTAL RATE

Please call for details

#### HIGHLIGHTS

- New anchor, restaurant and retail shop space opportunities.
- Located off the new 139th Street freeway interchange at the merge of I-5 and I-205.
- Across from Fred Meyer in a high traffic retail area with surrounding residential.

#### TRAFFIC COUNTS

NE 139th Street - 17,941 ADT ('21) I-5 @ I-205 - 105,761 ADT ('22)




ANCHORED BY

TRADER

JOE'S





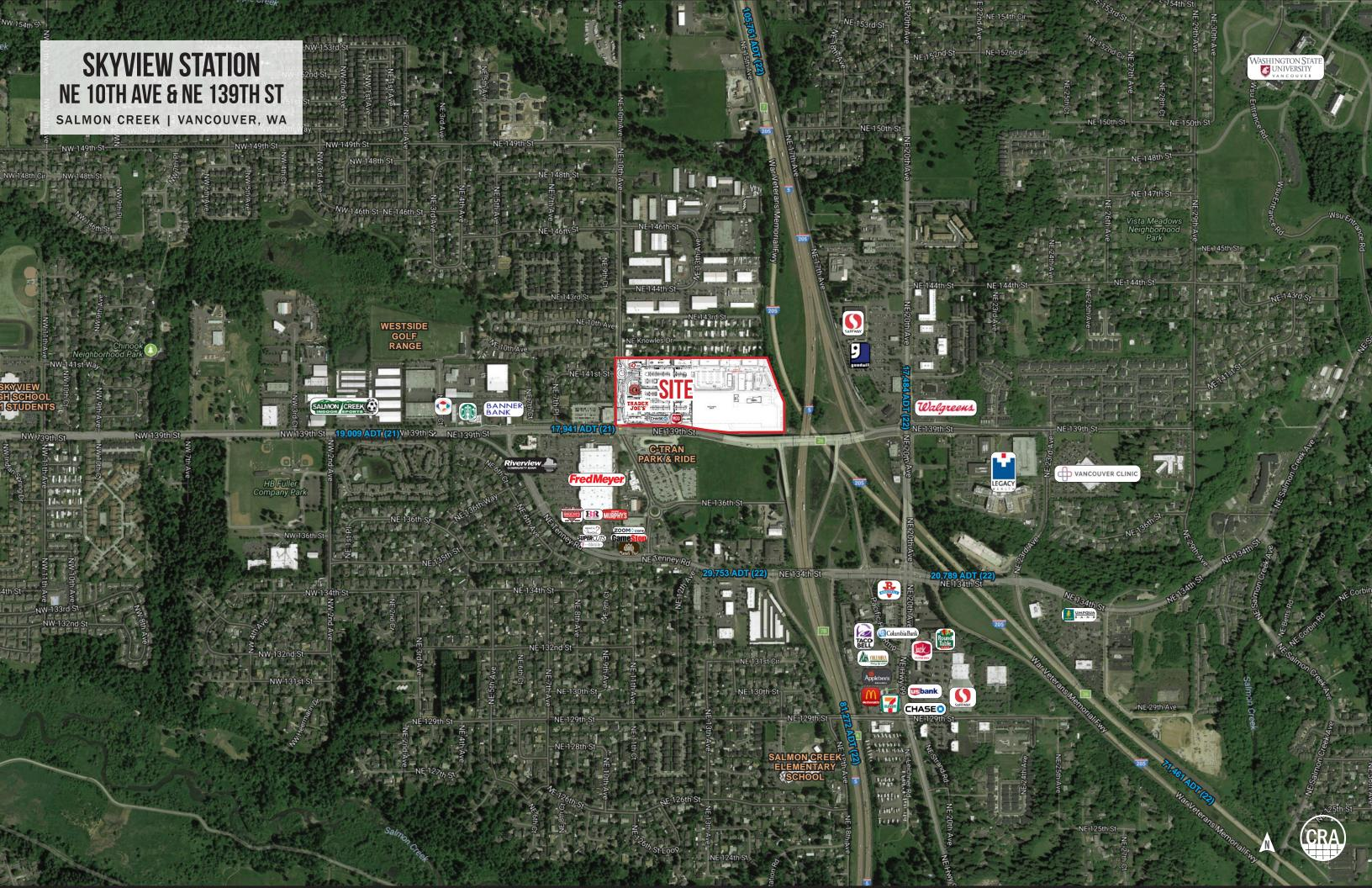
Jeff Olson 503.957.1452 | jeff@cra-nw.com Kelli Maks 503.680.3765 | kelli@cra-nw.com Alex MacLean IV 503.866.6425 | alex4@cra-nw.com

503.274.0211 www.cra-nw.com

#### RENDERINGS

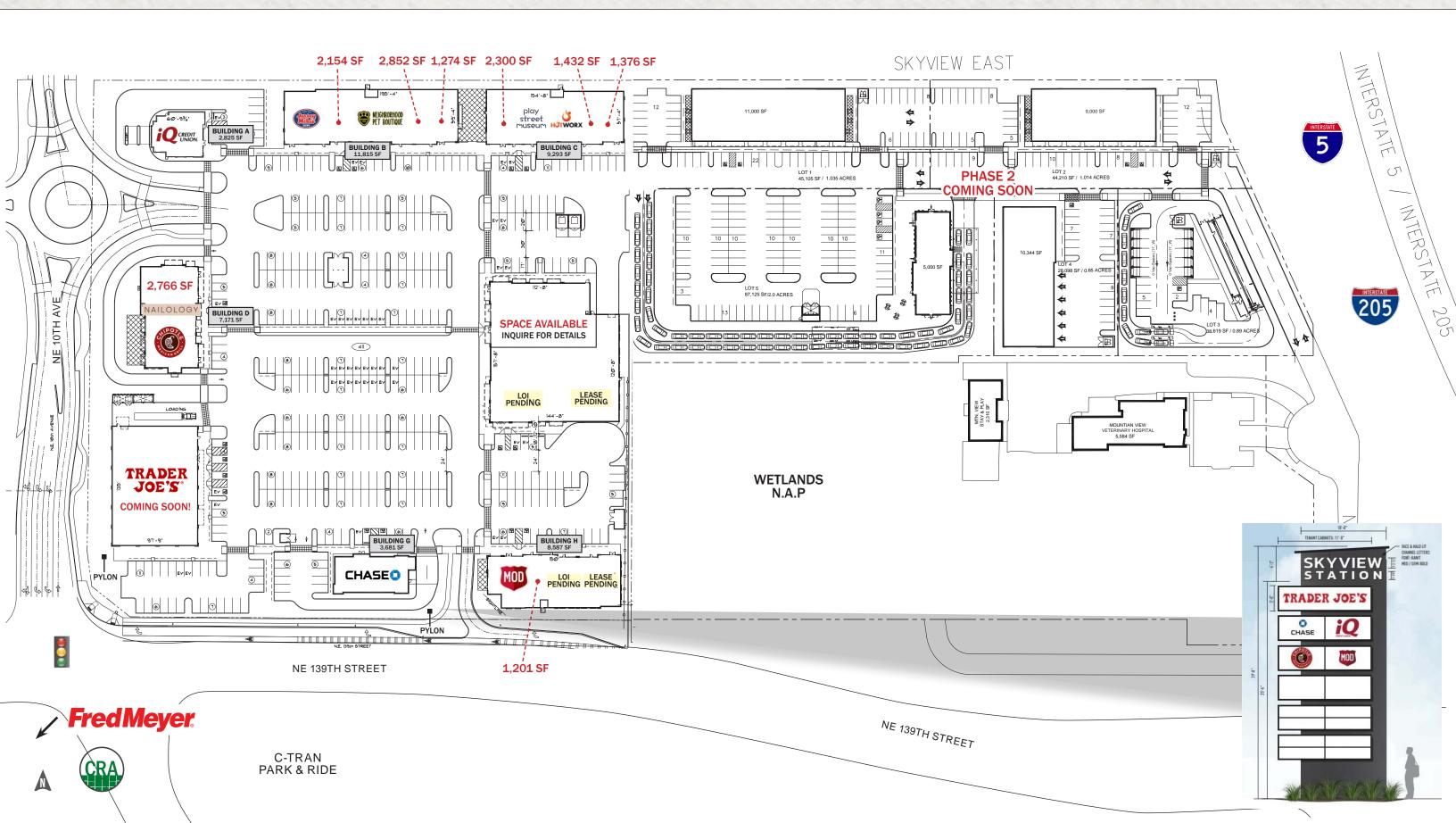


## SKYVIEW STATION NE 10TH AVE & NE 139TH ST SALMON CREEK | VANCOUVER, WA





SITE PLAN



## SKYVIEW STATION NE 10TH AVE & NE 139TH ST SALMON CREEK | VANCOUVER, WA

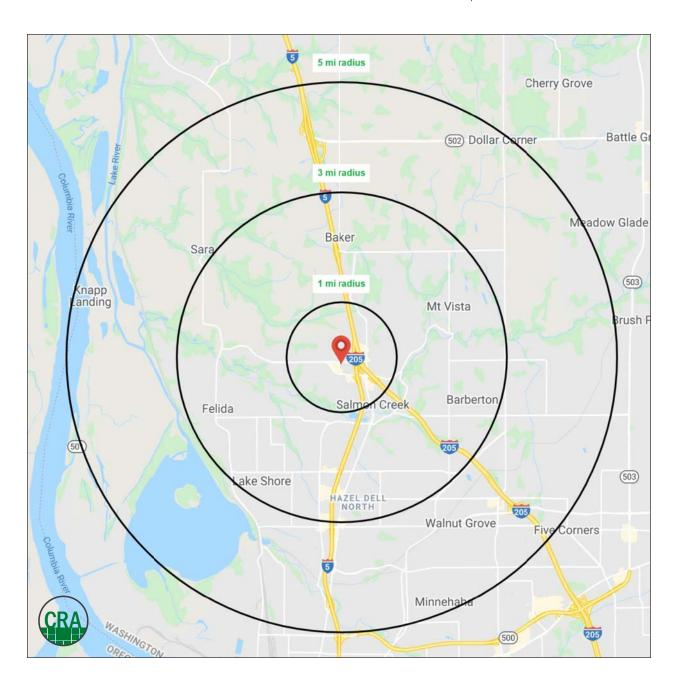
# **SKYVIEW STATION** NE 10TH AVE & NE 139TH ST

SALMON CREEK | VANCOUVER, WA

DEMOGRAPHIC SUMMARY	DEM	OGR	APHI	CSU	MM	ARY
---------------------	-----	-----	------	-----	----	-----

1 MILE	3 MILE	5 MILE
12,274	71,887	126,316
\$147,552	\$147,267	\$140,900
\$108,998	\$108,874	\$105,049
\$454,636	\$477,533	\$472,293
9,138	36,717	68,352
77.4%	74.5%	72.5%
	12,274 \$147,552 \$108,998 \$454,636 9,138	12,274       71,887         \$147,552       \$147,267         \$108,998       \$108,874         \$454,636       \$477,533         9,138       36,717





#### **Summary Profile**

2010-2020 Census, 2023 Estimates with 2028 Projections Calculated using Weighted Block Centroid from Block Groups



Lat/Lon: 45.7225/-122.6602

Skyview Station Vancouver, WA 98685	1 mi radius	3 mi radius	5 mi radius
	Taulus	Taulus	Taulus
Population			
2023 Estimated Population	12,274	71,887	126,316
2028 Projected Population	13,064	73,372	130,833
2020 Census Population	12,045	70,748	122,528
2010 Census Population	10,972	59,622	103,040
Projected Annual Growth 2023 to 2028	1.3%	0.4%	0.7%
Historical Annual Growth 2010 to 2023	0.9%	1.6%	1.7%
2023 Median Age	40.5	41.5	40.9
Households			
2023 Estimated Households	4,715	27,173	47,771
2028 Projected Households	5,006	27,578	49,183
2020 Census Households	4,625	26,466	45,946
2010 Census Households	4,176	22,177	38,625
Projected Annual Growth 2023 to 2028	1.2%	0.3%	0.6%
Historical Annual Growth 2010 to 2023	1.0%	1.7%	1.8%
Race and Ethnicity			
2023 Estimated White	79.8%	79.5%	79.4%
2023 Estimated Black or African American	2.8%	2.4%	2.4%
2023 Estimated Asian or Pacific Islander	6.2%	5.8%	5.7%
2023 Estimated American Indian or Native Alaskan	0.6%	0.7%	0.7%
2023 Estimated Other Races	10.6%	11.6%	11.8%
2023 Estimated Hispanic	9.4%	10.3%	10.7%
Income			
2023 Estimated Average Household Income	\$147,552	\$147,267	\$140,900
2023 Estimated Median Household Income	\$108,998	\$108,874	\$105,049
2023 Estimated Per Capita Income	\$57,015	\$55,762	\$53,384
Education (Age 25+)			
2023 Estimated Elementary (Grade Level 0 to 8)	1.5%	1.6%	1.7%
2023 Estimated Some High School (Grade Level 9 to 11)	3.2%	3.0%	3.2%
2023 Estimated High School Graduate	17.9%	20.9%	22.6%
2023 Estimated Some College	21.2%	23.7%	24.8%
2023 Estimated Associates Degree Only	13.6%	9.9%	10.7%
2023 Estimated Bachelors Degree Only	23.8%	25.8%	23.2%
2023 Estimated Graduate Degree	18.7%	15.1%	13.9%
Business		0	
2023 Estimated Total Businesses	730	2,535	4,969
2023 Estimated Total Employees	5,458	14,812	30,306
2023 Estimated Four Employees 2023 Estimated Employee Population per Business	7.5	5.8	6.1
2023 Estimated Employee Fopulation per Business	16.8	28.4	25.4

©2024, Sites USA, Chandler, Arizona, 480-491-1112 Demographic Source: Applied Geographic Solutions 11/2023, TIGER Geography - RS1

This report was produced using data from private and government sources deemed to be reliable. The information herein is provided without representation or warranty.

For more information, please contact:

JEFF OLSON 503.957.1452 | jeff@cra-nw.com KELLI MAKS 503.680.3765 | kelli@cra-nw.com ALEX MACLEAN IV 503.866.6425 | alex4@cra-nw.com

KNOWLEDGE

RELATIONSHIPS

EXPERIENCE



♀ 15350 SW Sequoia Parkway, Suite 198 • Portland, Oregon 97224
www.cra-nw.com 
夕 503.274.0211

The information herein has been obtained from sources we deem reliable. We do not, however, guarantee its accuracy. All information should be verified prior to purchase/leasing. View the Real Estate Agency Pamphlet by visiting our website, <u>www.cra-nw.com/home/agency-disclosure.html</u>. CRA PRINTS WITH 30% POST-CONSUMER, RECYCLED-CONTENT MATERIAL.